## Formulate 10' Horizontal Curve - Kit 8

#### FMLT-WH10-08

Formulate<sup>™</sup> is a collection of sophisticated, ergonomically designed exhibit booths. Formulate combines state-of-the-art zipper pillowcase dye-sublimated fabric coverings with advanced lightweight aluminum structures to provide unique design, functionality, and style. The excellence of the Formulate line of displays, hanging structures and products is simply unmatched. Stretch fabric graphics are hand-sewn, durable and dry-cleanable.



We are continually improving and modifying our product range and reserve the right to vary the specifications without prior notice. All dimensions and weights quoted are approximate and we accept no responsibility for variance. E&OE. See Graphic Templates for graphic bleed specifications.

### features and benefits:

- State-of-the-art 30mm aluminum tube frame with snap button assembly
- Hardware mounts for a medium sized monitor; max 36"/ 40 lbs
- Table holds max 10 lbs / 4.5 kg

- Kit includes: one frame, one dye-sublimated pillowcase zipper graphic, stand-off monitor mount, side table, and one wheeled molded OCL and OCH2 storage case
- Lifetime hardware warranty against manufacturer defects

#### dimensions:

#### Hardware Graphic Assembled unit: Total visual area: 112"w x 92.76"h x 36.79"d 123.125"w x 92"h Stand-off monitor mount with table: Stand-off graphic total visual area: 36.3"w x 92.7"h x 28.75"d Top & bottom: 21"w x 17.5"h Countertop dimensions: 20.47"w x 11.81"d Please be sure to include a 2" bleed Approximate weight (includes graphics): around the perimeter. 55.5 lbs / 25 kg Refer to related graphic template for more information. Shipping Visit: Shipping dimensions - ships in two cases:

## additional information:

One OCL case: 19"l x 19"w x 56"h

One OCH2 case: 52"l x 30"w x 15"h

Approximate shipping weight (with cases):

Graphic materials:

105.5 lbs / 47.85 kg

Dye-sublimated zipper pillowcase fabric, 3mm white PVC

Monitor mount: Max T.V. Size is 36"/ 40 lbs \*Kit does not include monitor

Table colors:



silver









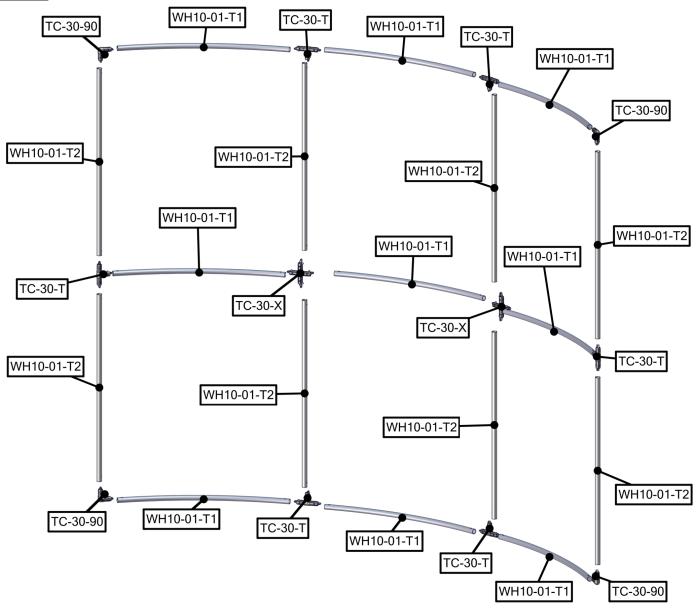


www.exhibitors-handbook.com/

graphic-templates

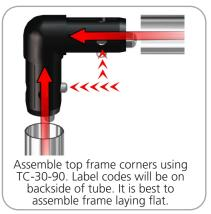
www.display-setup-animations.com

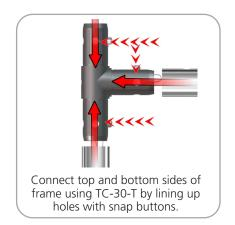
| Parts Included                        |     |            |
|---------------------------------------|-----|------------|
| Part Label                            | Qty | Part Code  |
| FABRIC GRAPHIC                        | x1  | WH10-01-G  |
| 90 DEGREE ELBOW JOINT FOR 30MM TUBING | x4  | TC-30-90   |
| T JUNCTION FOR 30MM TUBING            | х6  | TC-30-T    |
| 4 WAY JUNCTION FOR 30MM TUBING        | x2  | TC-30-X    |
| R2000MM X 30MM TUBE (997MM ARC)       | x9  | WH10-01-T1 |
| 1114MM X 30MM TUBE                    | х8  | WH10-01-T2 |




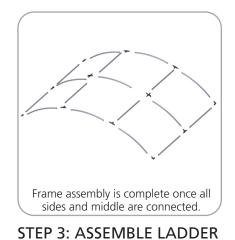
| Parts Included  |     |           |  |
|-----------------|-----|-----------|--|
| Part Label      | Otv | Part Code |  |
| 30MM TUBE CLAMP |     | ACC60     |  |
|                 |     | MM-MB     | WL-17] TC-30                           |
|                 |     | CTWL03    |  |
|                 |     | TC-30     |  |
|                 |     | WL-T3     |  |
|                 |     | WLLH-T-G  | WLLH-T-G                               |
|                 |     | WL-T13    | WELFFE                                 |
|                 |     | WL-T6     |  |
|                 |     | WL-T7     |  |
|                 |     | RWL-T10   |  |
|                 |     |           | WILTIS  WILTIS  WILTIS  WILTIS  WILTIS |

## STEP 1: ASSEMBLE FRAME

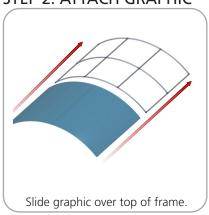








## STEP 2: ATTACH GRAPHIC

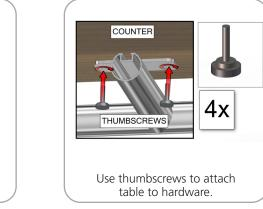




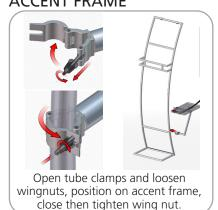
Stand unit upright.

FRAME

**STEP 4: ATTACH TABLE** 





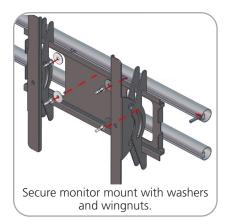


STEP 6: INSTALL MONITOR MOUNT

First connect top accent frame to bottom using WL-T3.







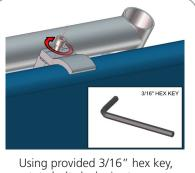
STEP 7: ATTACH GRAPHICS

Slide infill panels into channels.





backwall in desired location.



Using provided 3/16" hex key, rotate bolt clockwise to secure accent to top of fabric backwall.

# **Check out these related products:**

The Formulate line is a collection of stylish, ergonomically designed tabletop, 8ft, 10ft, 20ft exhibits, hanging structures, and display accessories. Formulate combines state-of-the-art zipper pillowcase dye-sublimated fabric coverings with a premium lightweight aluminum structure.

Formulate is efficient, easy to assemble and disassemble, and offers remarkable style options and choices.



Formulate Tabletops



Formulate 8ft Kits



Formulate 10ft Kits (Horizontal Curve)



Formulate 10ft Kits (Vertical Curve)



Formulate 10ft Kits (Straight)



Technology consulting Services

Formulate Hanging Structures