Formulate 10' Horizontal Curve - Kit 9

FMLT-WH10-09

Formulate[™] is a collection of sophisticated, ergonomically designed exhibit booths. Formulate combines state-of-the-art zipper pillowcase dye-sublimated fabric coverings with advanced lightweight aluminum structures to provide unique design, functionality, and style. The excellence of the Formulate line of displays, hanging structures and products is simply unmatched. Stretch fabric graphics are hand-sewn, durable and dry-cleanable.



We are continually improving and modifying our product range and reserve the right to vary the specifications without prior notice. All dimensions and weights quoted are approximate and we accept no responsibility for variance. E&OE. See Graphic Templates for graphic bleed specifications.

features and benefits:

- State-of-the-art 30mm aluminum tube frame with snap button assembly
- Includes three 20" wide shelves available in four laminate color options
- Shelves holds max 10 lbs / 4.5 kg each
- Kit includes: one frame, one dye-sublimated pillowcase zipper graphic, multi-shelf ladder, and one wheeled molded OCL and OCH2 storage case
- Lifetime hardware warranty against manufacturer defects

dimensions:

Hardware Graphic Assembled unit: Total visual area: 112"w x 92.76"h x 40.37"d 123.125"w x 92"h Multi-shelf ladder: 23.6"w x 92.7"h x 26.6"d Stand-off graphic total visual area: Shelf dimensions (each): Top & bottom: 21"w x 17.5"h 20.47"w x 11.81"d Please be sure to include a 2" bleed Approximate weight (includes graphics): around the perimeter. 49.5 lbs / 22.45 kg Refer to related graphic template for more information. Shipping Visit: Shipping dimensions - ships in two cases: www.exhibitors-handbook.com/ One OCL case: 19"l x 19"w x 56"h graphic-templates One OCH2 case: 52" | x 30" w x 15" h

additional information:

Graphic materials:

99.5 lbs / 45 kg

Dye-sublimated zipper pillowcase fabric, 3mm white PVC

Approximate shipping weight (includes cases):

Table colors:



silver





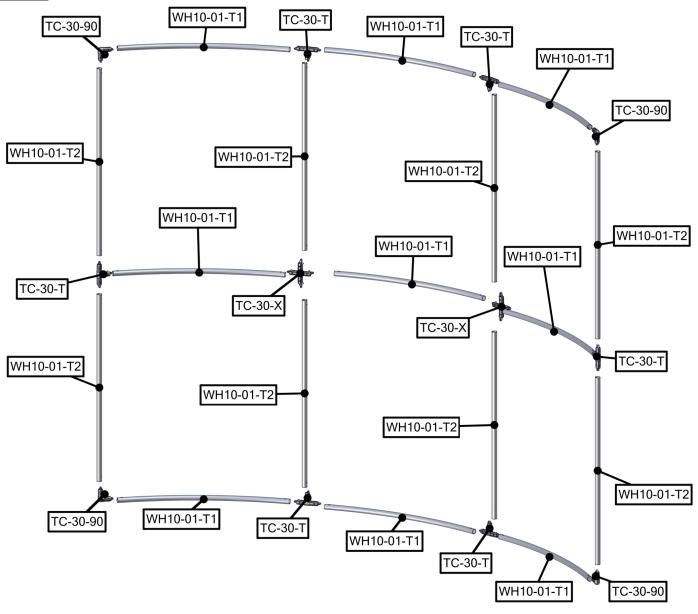




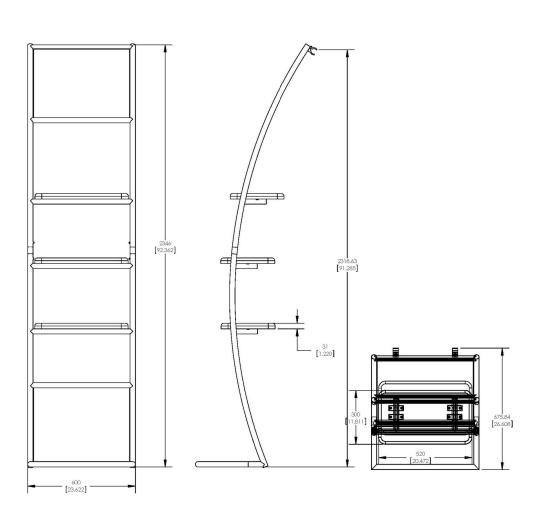


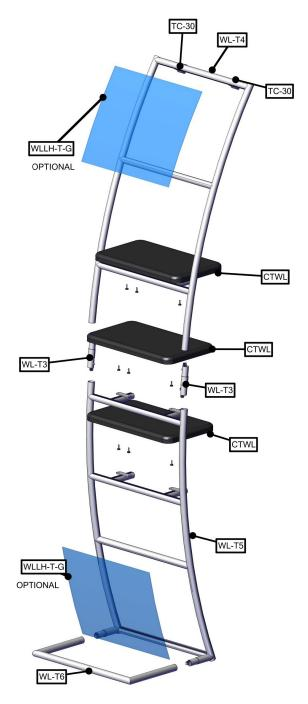
www.display-setup-animations.com

Parts Included		
Part Label	Qty	Part Code
FABRIC GRAPHIC	x1	WH10-01-G
90 DEGREE ELBOW JOINT FOR 30MM TUBING	x4	TC-30-90
T JUNCTION FOR 30MM TUBING	х6	TC-30-T
4 WAY JUNCTION FOR 30MM TUBING	x2	TC-30-X
R2000MM X 30MM TUBE (997MM ARC)	x9	WH10-01-T1
1114MM X 30MM TUBE	х8	WH10-01-T2

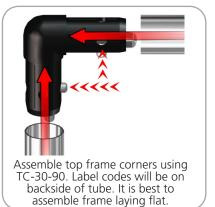


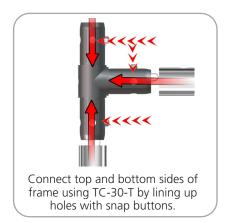
Parts Included – Ladder		
Part Label	Qty	Part Code
520 X 300 X 30 COUNTER	хЗ	CTWL
SILVER ANODIZE FINISH 30MM TUBE CLAMP	x2	TC-30
30MM TUBE SECTION	x2	WL-T3
TOP SINTRA GRAPHICS	x2	WLLH-T-G
30MM TUBE SECTION	x1	WL-T5
30MM TUBE SECTION	x1	WL-T6
30MM TUBE SECTION	x1	WL-T4

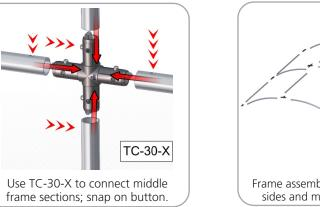


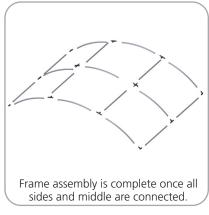


STEP 1: ASSEMBLE FRAME

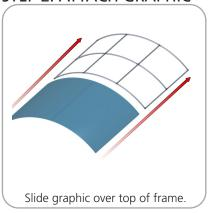








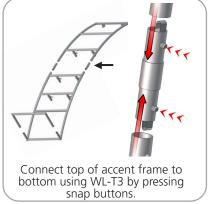
STEP 2: ATTACH GRAPHIC



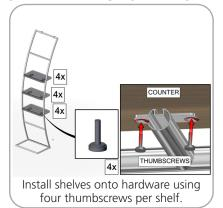


Stand unit upright.

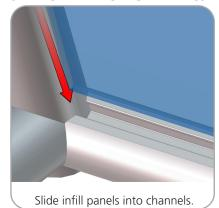
STEP 3: ASSEMBLE LADDER FRAME



STEP 4: ATTACH SHELVES

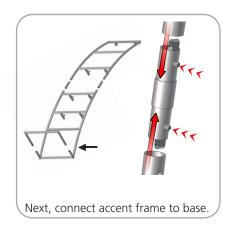


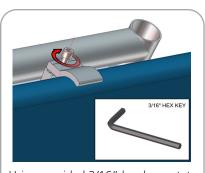
STEP 5: ATTACH GRAPHICS



STEP 6: ATTACH TO BACKWALL WITH CLAMPS







Using provided 3/16" hex key, rotate bolt clockwise to secure accent to top of fabric backwall.

Check out these related products:

The Formulate line is a collection of stylish, ergonomically designed tabletop, 8ft, 10ft, 20ft exhibits, hanging structures, and display accessories. Formulate combines state-of-the-art zipper pillowcase dye-sublimated fabric coverings with a premium lightweight aluminum structure.

Formulate is efficient, easy to assemble and disassemble, and offers remarkable style options and choices.



Formulate Tabletops



Formulate 8ft Kits



Formulate 10ft Kits (Horizontal Curve)



Formulate 10ft Kits (Vertical Curve)



Formulate 10ft Kits (Straight)





Formulate Hanging Structures