Formulate 10' Vertical Curve - Kit 10

FMLT-WV10-10

Formulate[™] is a collection of sophisticated, ergonomically designed exhibit booths. Formulate combines state-of-the-art zipper pillowcase dye-sublimated fabric coverings with advanced lightweight aluminum structures to provide unique design, functionality, and style. The excellence of the Formulate line of displays, hanging structures and products is simply unmatched. Stretch fabric graphics are hand-sewn, durable and dry-cleanable.



We are continually improving and modifying our product range and reserve the right to vary the specifications without prior notice. All dimensions and weights quoted are approximate and we accept no responsibility for variance. E&OE. See Graphic Templates for graphic bleed specifications.

features and benefits:

- State-of-the-art 30mm aluminum tube frame with snap button assembly
- Easy to store and ship
- Countertop holds max 10 lbs / 4.5 kg each
- Kit includes: one frame, one dye-sublimated pillowcase zipper graphic, multi-shelf ladder, and one wheeled OCL and OCH2 shipping
- Lifetime hardware warranty against manufacturer defects

dimensions:

Hardware Graphic Assembled unit: Total visual area: 114"w x 92"h x 33 5"d 114"w x 97 25"h

Multi-shelf ladder: 23.6"w x 92.7"h x 26.6"d

Approximate weight (includes graphics): 52.63 lbs / 24 kg

Shipping

Shipping dimensions - ships in two cases: One OCL case: 19"l x 19"w x 56"h One OCH2 case: 52" | x 30" w x 15" h

Approximate shipping weight (with cases): 102.63 lbs / 46.55 kg

Stand-off graphic total visual area: Top & bottom: 21"w x 17.5"h

Please be sure to include a 2" bleed around the perimeter.

Refer to related graphic template for more information.

Visit:

www.exhibitors-handbook.com/ graphic-templates

additional information:

Graphic materials:

Dye-sublimated zipper pillowcase fabric, 3mm white PVC

Table colors:



silver





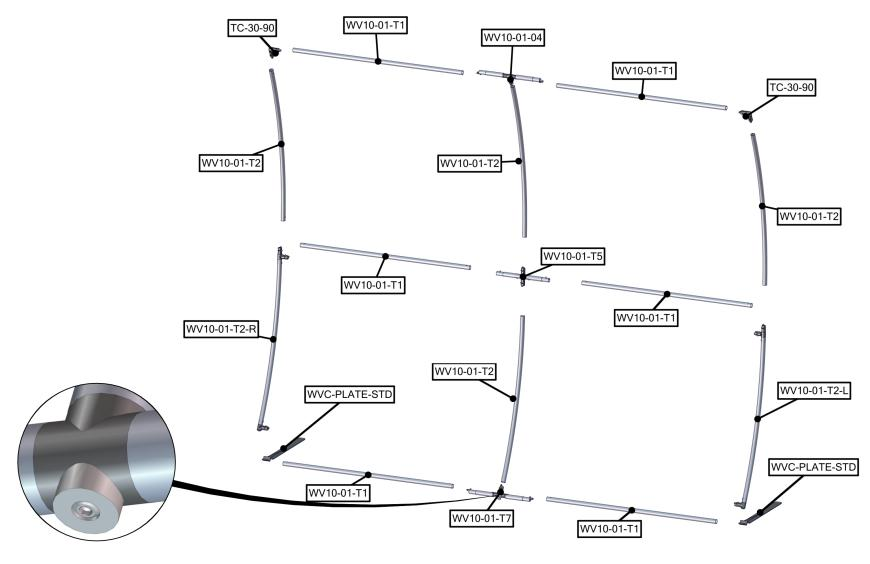




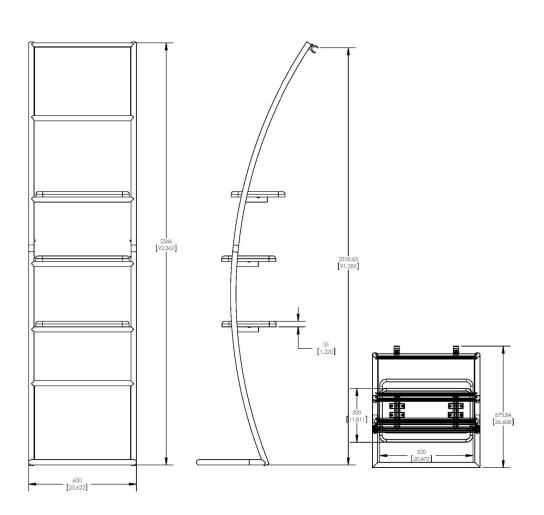


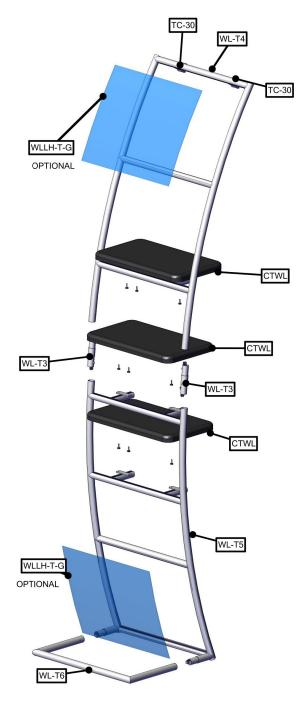
www.display-setup-animations.com

Parts Included		
Part Label	Qty	Part Code
FABRIC GRAPHIC	x1	WV10-01-G
LN114 BOLT	x2	LN114 BOLT
90 DEGREE ELBOW JOINT FOR 30MM TUBING	x2	TC-30-90
1270MM X 30MM TUBE	х6	WV10-01-T1
30MM CURVED TUBE WITH PART T AND 90B LEFT SIDE	x1	WV10-01-T2-L
30MM CURVED TUBE WITH PART T AND 90B RIGHT SIDE	x1	WV10-01-T2-R
R2250 (1163MM ARC) CURVED TUBE	x4	WV10-01-T2
(2) 128MM TUBES SWAGED WITH PART TC-30-T	x2	WV10-01-T7
(2) 128MM TUBES SWAGED WITH PART TC-30-X	x1	WV10-01-T5
STEEL PLATE FOR WVC	x2	WVC-PLATE-STD

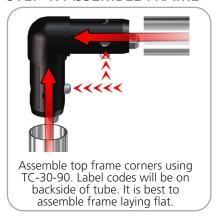


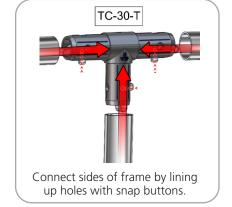
Parts Included – Ladder			
Part Label	Qty	Part Code	
520 X 300 X 30 COUNTER	x3	CTWL	
SILVER ANODIZE FINISH 30MM TUBE CLAMP	x2	TC-30	
30MM TUBE SECTION	x2	WL-T3	
TOP SINTRA GRAPHICS	x2	WLLH-T-G	
30MM TUBE SECTION	x1	WL-T5	
30MM TUBE SECTION	x1	WL-T6	
30MM TUBE SECTION	x1	WL-T4	



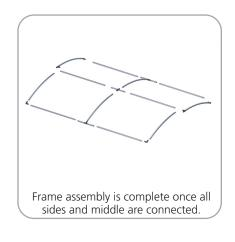


STEP 1: ASSEMBLE FRAME

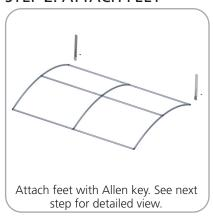


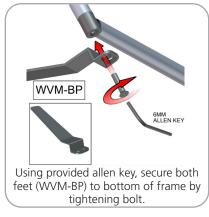






STEP 2: ATTACH FEET



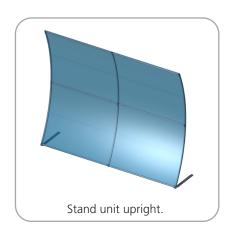


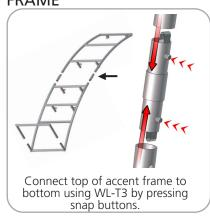
STEP 3: ATTACH GRAPHIC

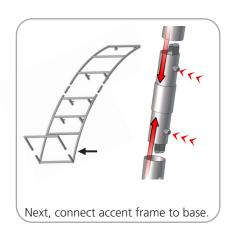
Slide graphic over top of frame.



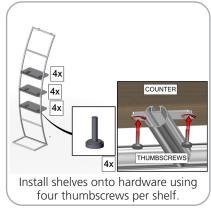
STEP 4: ASSEMBLE LADDER FRAME



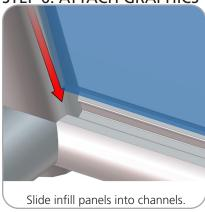









STEP 6: ATTACH GRAPHICS

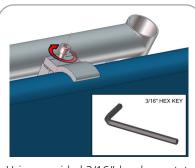


STEP 7: ATTACH TO BACKWALL WITH CLAMPS



backwall in desired location.

Using provided 3/16" hex key, rotate bolt clockwise to secure accent to top of fabric backwall.



Check out these related products:

The Formulate line is a collection of stylish, ergonomically designed tabletop, 8ft, 10ft, 20ft exhibits, hanging structures, and display accessories. Formulate combines state-of-the-art zipper pillowcase dye-sublimated fabric coverings with a premium lightweight aluminum structure.

Formulate is efficient, easy to assemble and disassemble, and offers remarkable style options and choices.



Formulate Tabletops



Formulate 8ft Kits



Formulate 10ft Kits (Horizontal Curve)



Formulate 10ft Kits (Vertical Curve)



Formulate 10ft Kits (Straight)





Formulate Hanging Structures