Formulate 20' Serpentine - Kit 5

FMLT-WSC20-05

Formulate[™] is a collection of sophisticated, ergonomically designed exhibit booths. Formulate combines state-of-the-art zipper pillowcase dye-sublimated fabric coverings with advanced lightweight aluminum structures to provide unique design, functionality, and style. The excellence of the Formulate line of displays, hanging structures and products is simply unmatched. Stretch fabric graphics are hand-sewn, durable and dry-cleanable.



We are continually improving and modifying our product range and reserve the right to vary the specifications without prior notice. All dimensions and weights quoted are approximate and we accept no responsibility for variance. E&OE. See Graphic Templates for graphic bleed specifications.

features and benefits:

- State-of-the-art 50mm aluminum tubing with heavy duty internal spigot connectors
- Includes three 20" wide shelves available in four laminate color options
- Easy to store and ship

- Kit includes: one frame, one dye-sublimated zipper pillowcase graphic, stand-off shelves and two wheeled molded OCL and one OCH2 storage cases
- Lifetime hardware warranty against manufacturer defects

dimensions:

Hardware

Assembled unit: 226"w x 93"h x 32.6"h 5740mm(w) x 2362mm(h) x 828mm(h)

Stand-off shelves: 23.6"w x 92.7"h x 26.6"d Shelf dimensions (each): 20.47"w x 11.81"d

Approximate weight (includes graphic): 92 lbs / 41.7 kg

Shipping

Shipping dimensions - ships in 3 cases: 2 OCL cases (each): 19"l x 19"w x 56"h 1 OCH2 case: 52" | x 30" w x 15" h

Approximate shipping weight (with case): 162 lbs / 73.5 kg

Graphic

Total visual area: 236.5" w x 92"h s-curve 6007mm(w) x 2337mm(h)

Stand-off ladder total visual area: Top & bottom: 21"w x 17.5"h

Please be sure to include a 2" bleed around the perimeter.

Refer to related graphic template for more information.

Visit:

www.exhibitors-handbook.com/ graphic-templates

additional information:

Graphic material: dye-sublimated zipper pillowcase fabric, 3mm white pvc

Shelves holds max 10 lbs /4.5 kg each

Table colors:









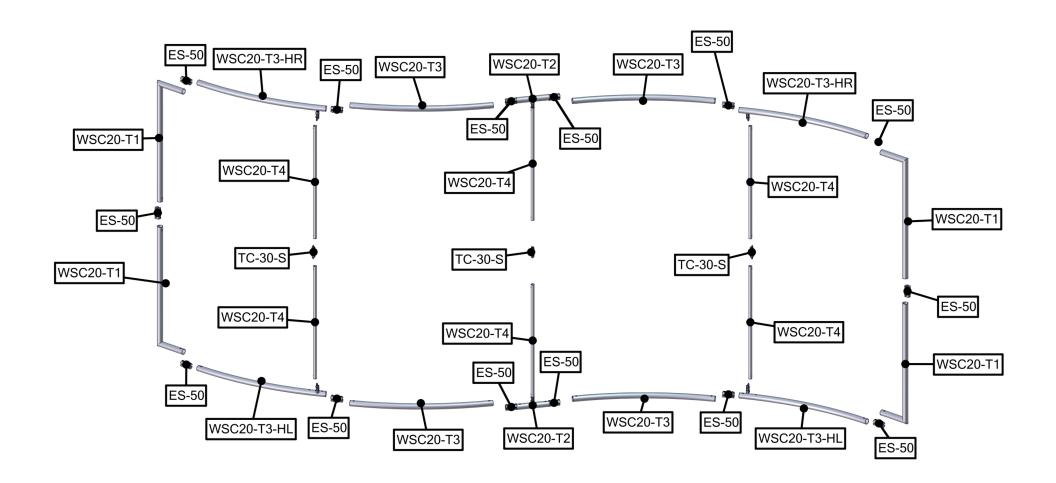


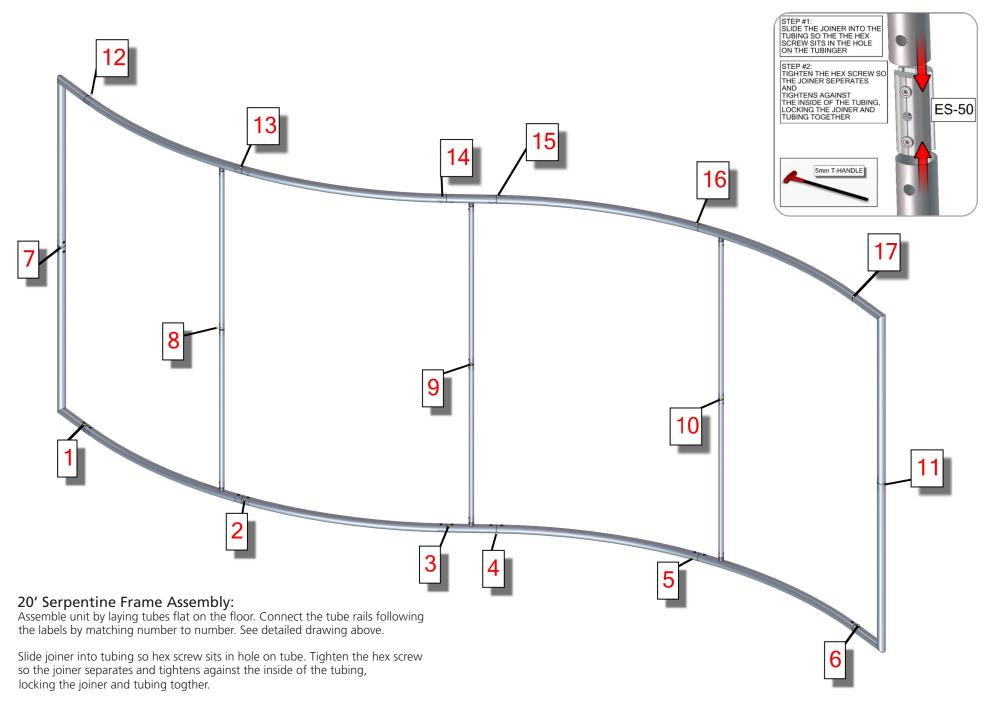




www.display-setup-animations.com

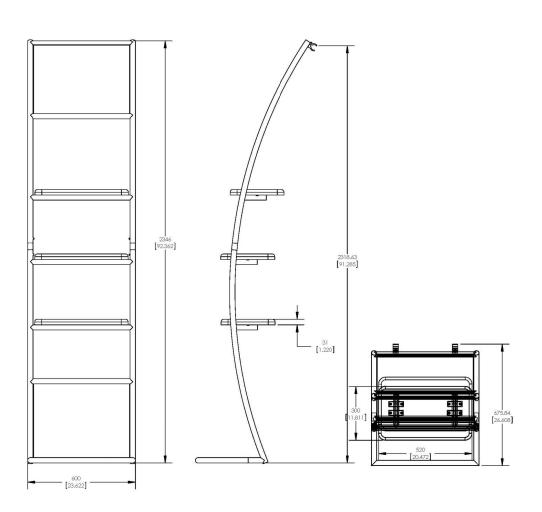
Parts Included		
Part Label	Qty	Part Code
EXPANDING SPIGOT FOR 50MM TUBE	x14	ES-50
20' FABRIC GRAPHIC	x1	WSC20-01-G
INLINE CONNECTOR FOR 30MM TUBING	х3	TC-30-S
50MM CORNER TUBE	х4	WSC20-T1
300MM X 50MM TUBE	x2	WSC20-T2
R2736MM X 50MM TUBE	x4	WSC20-T3
R2736MM X 50MM CURVED TUBE WITH HOLE RIGHT SIDE	x2	WSC20-T3-HR
R2736MM X 50MM CURVED TUBE WITH HOLE LEFT SIDE	x2	WSC20-T3-HL
1093MM X 30MM TUBE	х6	WSC20-T4

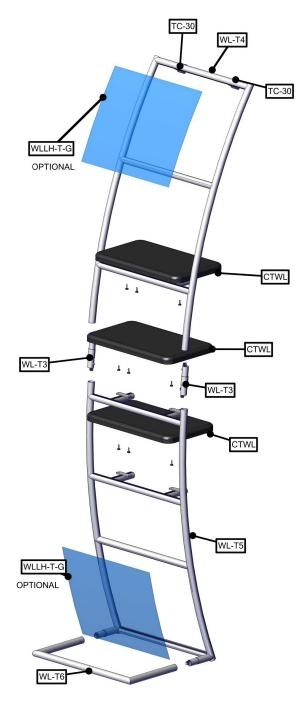





At connection 8, 9 and 10, connect tubes by pressing snap on button, lining up holes and securing button in hole.

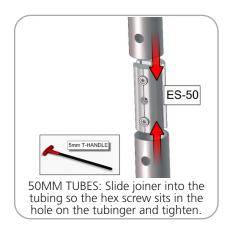
Parts Included – Ladder			
Part Label	Qty	Part Code	
520 X 300 X 30 COUNTER	хЗ	CTWL	
SILVER ANODIZE FINISH 30MM TUBE CLAMP	x2	TC-30	
30MM TUBE SECTION	x2	WL-T3	
TOP SINTRA GRAPHICS	x2	WLLH-T-G	
30MM TUBE SECTION	x1	WL-T5	
30MM TUBE SECTION	x1	WL-T6	
30MM TUBE SECTION	x1	WL-T4	

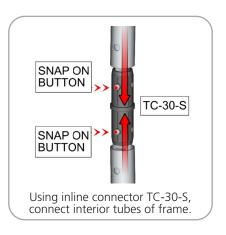





STEP 1: ASSEMBLE FRAME

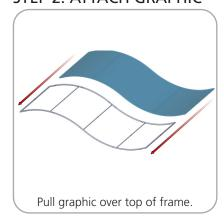








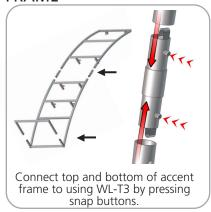




ZIPPER

Zip graphic closed along bottom.

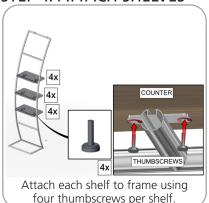
STEP 3: ASSEMBLE LADDER FRAME



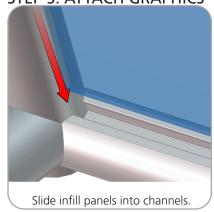
STEP 4: ATTACH SHELVES

Continue connecting frame


following the labels matching number to number.

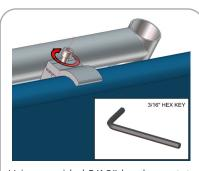


STEP 5: ATTACH GRAPHICS



STEP 6: ATTACH TO BACKWALL WITH CLAMPS





Using provided 3/16" hex key, rotate bolt clockwise to secure accent to top of fabric backwall.

Check out these related products:

The Formulate line is a collection of stylish, ergonomically designed tabletop, 8ft, 10ft, 20ft exhibits, hanging structures, and display accessories. Formulate combines state-of-the-art zipper pillowcase dye-sublimated fabric coverings with a premium lightweight aluminum structure.

Formulate is efficient, easy to assemble and disassemble, and offers remarkable style options and choices.



Formulate Tabletops



Formulate 8ft Kits



Formulate 10ft Kits (Horizontal Curve)



Formulate 10ft Kits (Vertical Curve)



Formulate 10ft Kits (Straight)





Formulate Hanging Structures